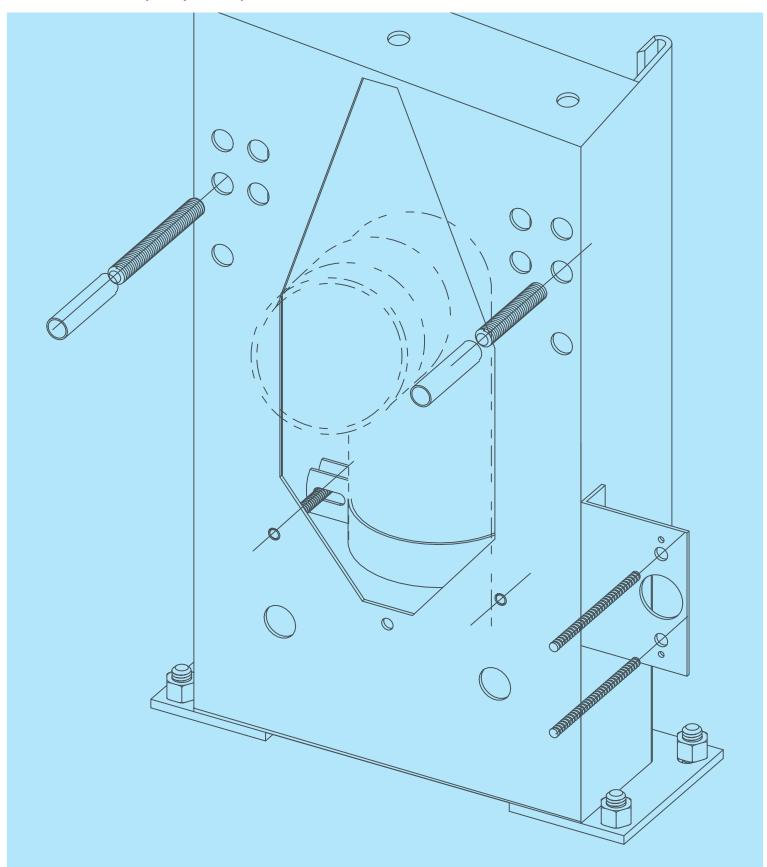
REBASE AB

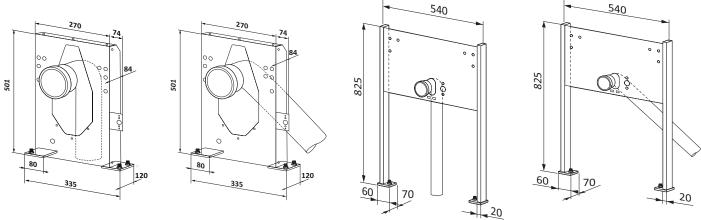
- company and products



Rebase wall reinforcements

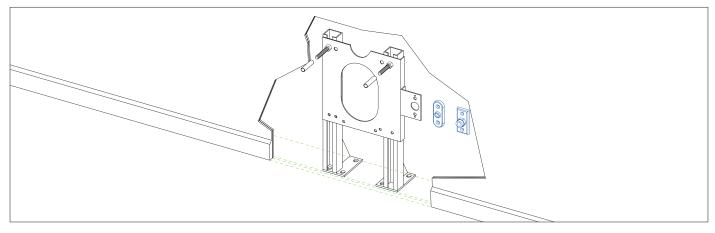
Our wall reinforcements/universal fixtures are used in lightweight walls such as drywalls. For installing wall-hung water closets for both surface mounted and in-built cisterns, bracket and bolt mounted wash basins, surgery wash basins in hospitals, sinks, and other heavier sanitation equipment.





Art.no	Vertical installation	Lateral installation
20.000	120 mm	200 mm
20.003	120 mm	160 mm
31.450	70 mm	95 mm

Minimum clear interior wall dimensions for vertical and lateral installation.



A family business

Rebase is a Swedish family company established in 1989 in Kungälv just north of Gothenburg. Over the years, we have acquired and moved to our own new and larger premises in order to satisfy the increasing demand for our products.

We have two main product groups. Accessories for the disabled and suspensions for sanitary products (wash basins and toilets, etc.) and other sanitary products that attach to lightweight walls, such as drywalls. For the latter category, we provide products such as drainage connections for wastewater and wall washers and fittings for fresh water.

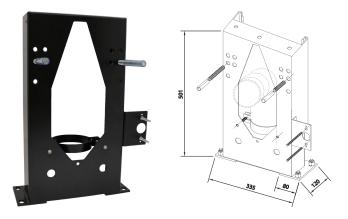


We have delivered a number of major projects in Sweden and Norway for hotels, hospitals, stadiums and prisons. These include, Karolinska University Hospital, Stockholm, Tele2 Arena, Stockholm, Malmö Arena, Malmö, Police Headquarters, Gothenburg, Ullevaal Hospital, Oslo, Akershus University Hospital, Lørenskog centre and the Rågården forensic psychiatry building in Gothenburg.

We are the market leader in wall reinforcements for wash basins and toilets in Sweden. A position that we have earned by delivering affordable and quality products with high delivery reliability characteristics which have given us an excellent reputation in the industry. We enjoy robust sales for our drain connections and our wall coupling system sales are increasing steadily. Nationwide wholesalers in Sweden and Norway stock a large part of our range.



WC Fixture



European standard

Easy to assemble

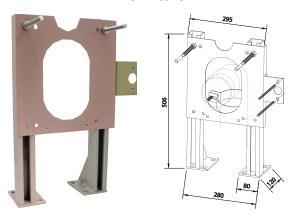
Strong lightweight construction

Three different bolt heights

Name Standard WC fixture

Weight 5 kg
Per EUR pallet 48 pc
Art.no. 20.000

WC Fixture



European standard

Easy to assemble

Strong lightweight construction

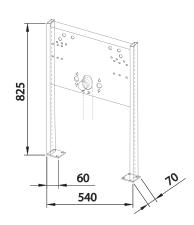
Functional

Name Adjustable WC fixture

Weight 6.2 kg Per EUR pallet 36 pc Art.no. 20.003

Wash basin fixture





European standard

Easy to assemble

Strong lightweight construction

Universal

Name Standard WB fixture

Weight 5 kg Per EUR pallet 40 pc Art.no. 31.450



European standard

Attaches easily to wall studs

Strong lightweight construction

Universal

Name Fixture plate for WB

Weight 3.8 kg Per EUR pallet 40 pc Art.no. 30.450



Discreet

Stylish

G15X15

Chromium-plated

Name Angle Weight 73 g Per box 200 pc Art.no. 50.315





Dim 10 - 16

Chromium-plated

Stylish design

Functional

Name Cover washer

Weight 38 g Per box 100 pc

50.000, 50.002 Art.no.





PEX & CU

Stainless steel

Internal thread

Free-running nut

Wall washer Name Weight 130 g Per box 50 pc

Art.no. 50.003/4/5/6

50.203/4/5/6



Discreet

Stylish

G15X15

Knob

Angle ball valve Name

Weight 93 g Per box 100 pc 50.211 Art.no.



European standard

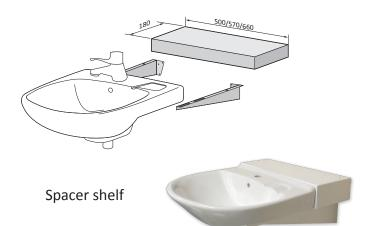
Easy to assemble

Strong lightweight construction

Adjustable

Name Assembly unit

Weight 5.4 kg
Per EUR pallet 100 pc
Art.no. 13.000



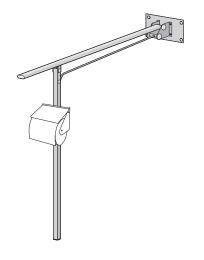
European standard

Easy to assemble

Strong lightweight construction

Interchangeable

Name Spacer shelf Weight 5 - 6 kg Per EUR pallet 45 pc Art.no. 12.200



Folding

Lightweight

Sleek design

Can be docked to the fixture with a plate

Name Toilet armrest

Weight 3.1 kg Per EUR pallet 100 pc Art.no. 14.000

An extensive range

- Toilet armrest
- Reinforced brackets
- Wall washers
- Connections
- Wash basins

- Drain connections
- Cover washers
- Fixtures
- Spacer shelves
- Drainpipes

NEW!

Rebase has developed an independent armrest that does not require permanent installation. The armrest is suitable for both wall-mounted and floor-mounted water closets.

The armrest is suitable for both temporary and permanent use, for example, in hotels and for home adaptations where you do not want any alterations to your property, which a traditional armrest requires.

The lightweight design makes it easy to move whenever necessary, and gives you the option of easily disassembling and assembling the armrest which facilitates storage.





Free-standing

Only three components

Sleek design

Fitted with cushions

Name Toilet armrest

Weight 7 kg
Per EUR pallet 20 pc
Art.no. 14.200



REBASE AB

Svarvaregatan 19A, SE-442 34 Kungälv SWEDEN www.rebase.se | rebase@rebase.se